
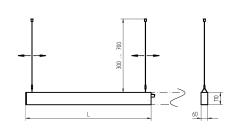
## Suspended luminaire IDOO.line ILP 6000/830/D

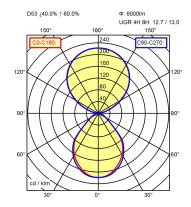
114186000-00805743











Light source LED

Work equipment Adjustable electronic ballast, digital DALI

**Connected load** 220 - 240 V; 50 Hz; 60 Hz

**Power consumption** ca. 46 W Standby ca. 0,15 W Power factor env. 0,980 Luminous flux approx. 6.000 lm Warm white Light type/-color Colour temperatur approx. 3.000 K Color rendering index CRI ≥ 80 **Light distribution** Direct/indirect **Direct ratio** approx. 40 % **Chromaticity tolerance LED** < 3 SDCM Glare control Prism aperture Luminance (L65)  $\leq 2.700 \text{ cd/m}^2$ 

UGR class (4H 8H; EN 12464-1)  $\leq$  16 System of protection IP 40

**Technology** Continuously dimmable

**Operation** External

HousingSectional aluminium; WhiteLight source coverAcrylic (PMMA); Clear

Dimming Range 1-100%

Mains lead ca. 2 m; With free stranded wires; Start luminaire

FasteningSteel cable 0.3 - 0.7 mLife expectancy LEDL90B50 50.000h

Energy efficiency class C

EAN 4013330030292
Weight (net) ca. 7,5 kg
Weight incl. packaging ca. 9,8 kg
Dimensions 2.250 mm
Dimensions (dimensional drawing) L=2250mm
Packaging dimensions ca. 2.410; 190; 120

Special features Flicker-free; Start lu

Flicker-free; Start luminaire with mains connection; DALI Load 1x; Suitable as emergency lighting; Through-wired, up to 18 m on one mains connection; Mechanical and electrical connection of the individual modules without tools; TouchDIM

- dimming via standard switch